

Social partners' involvement in the European semester

14 March 2018

Frederik Lange, Economic Advisor



BusinessEurope Reform Barometer

• Dates back over a decade.

- Two main sections:
 - 1. EU global competitiveness
 - 2. Member's assessment of CSR implementation

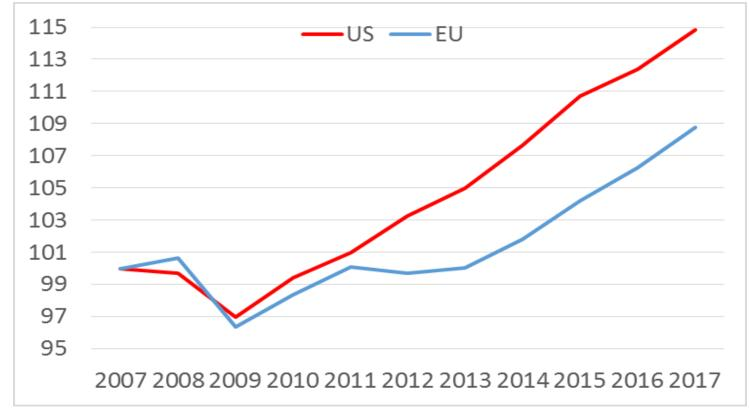
• 2018 version to be published on 20 March.





EU recovery lost ground from 2011





Source: BusinessEurope calculations based on IMF data

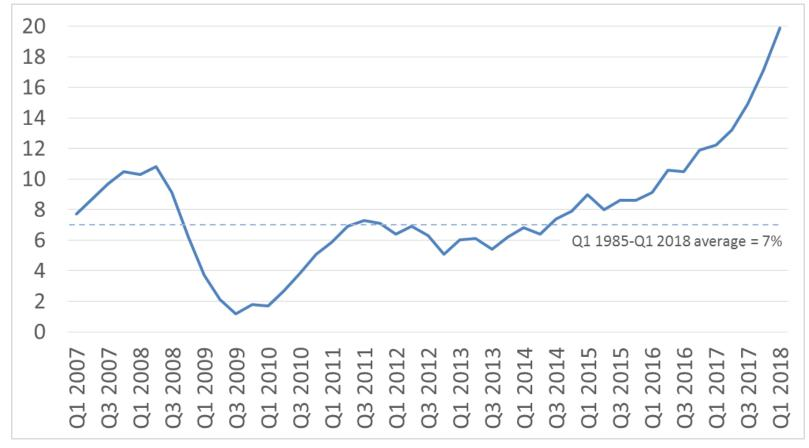
- Potential growth (OECD) falling globally:
 - US 2.3% (2007) to 1.5% (2017)
 - EU 1.9% to 1.3% ₃





Skills shortages already above pre-crisis levels

% Share of industrial enterprises indicating insufficient labour limits production



Source: European Commission


• Skills shortages now Federations'₄priority issue (from 13th/20 in 2013)





It remains more difficult to do business in the EU than in the US

Ease of doing business ranking, 2008 and 2018 reports

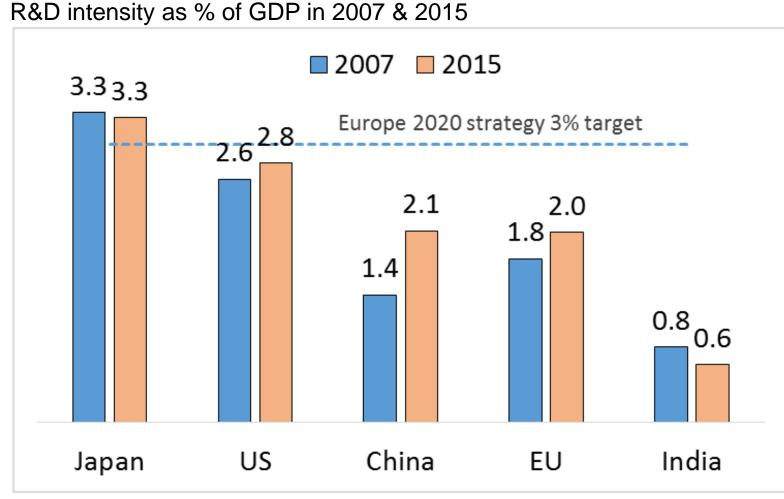


Source: World Bank Doing Business Reports 2008 & 2018





EU spending on R&D remains well below US and Japanese levels

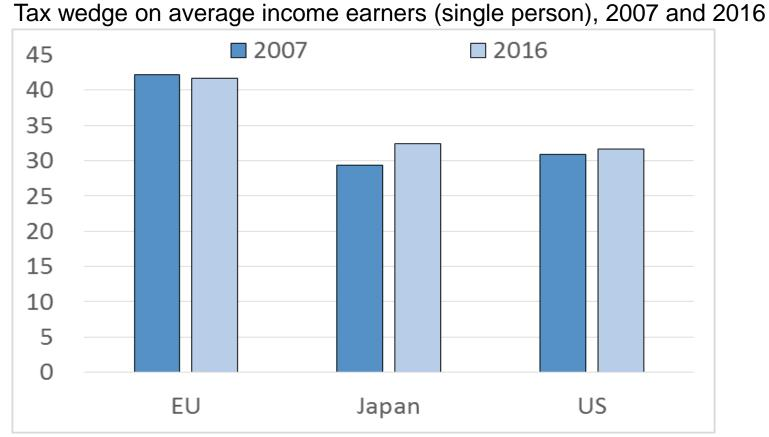


Source: World Bank





The tax wedge on labour in the EU needs to come down



Source: OECD

Share of 'Growth friendly public expenditure' in overall spending remains too low:

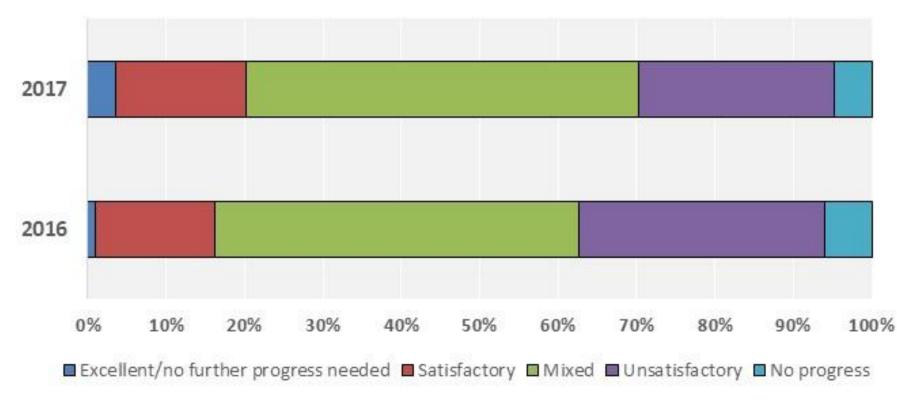
- US: 43.0% (2007) 45.3% (2015)
- EU: 30.9%

30.4%



20% of 2017 CSRs satisfactorily implemented; (17%) 12 months ago

Member Federations' assessment of Member States' efforts to implement CSRs



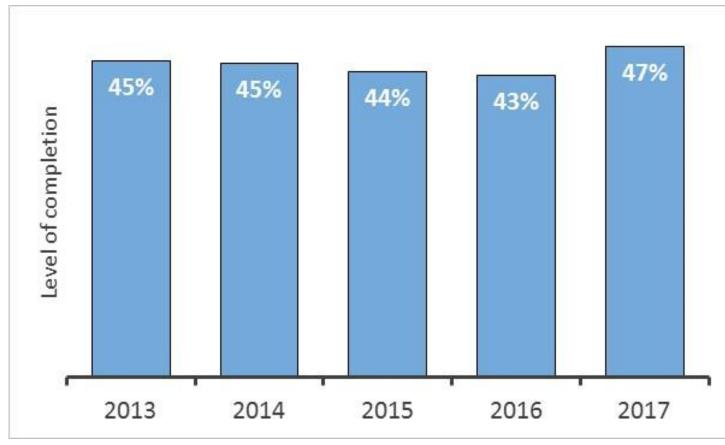
Source: BusinessEurope survey of Member Federations





Overall implementation broadly unchanged over post-crisis period

Member Federations' long-term assessment of the appropriateness of Member States' efforts to implement CSRs





Source: BusinessEurope survey of Member Federations



Any questions?